


Instructions for inserting the batteries







1. Pull the sensor forward out of the frame.



2. Remove the mounting frame from the frame. To unlock, press the tab on the top and bottom to the outside.



3. Remove frame from the battery retaining plate.



- 4. Insert two pieces AAA batteries into the battery holder plate. Please take care of the correct polarity!
- 5. Reassemble in reverse order. Attach the sensor centrical! Please make sure that the connection line is at the bottom.

## Must be kept for later use!

## 

12/2013 Subject to change without notice.